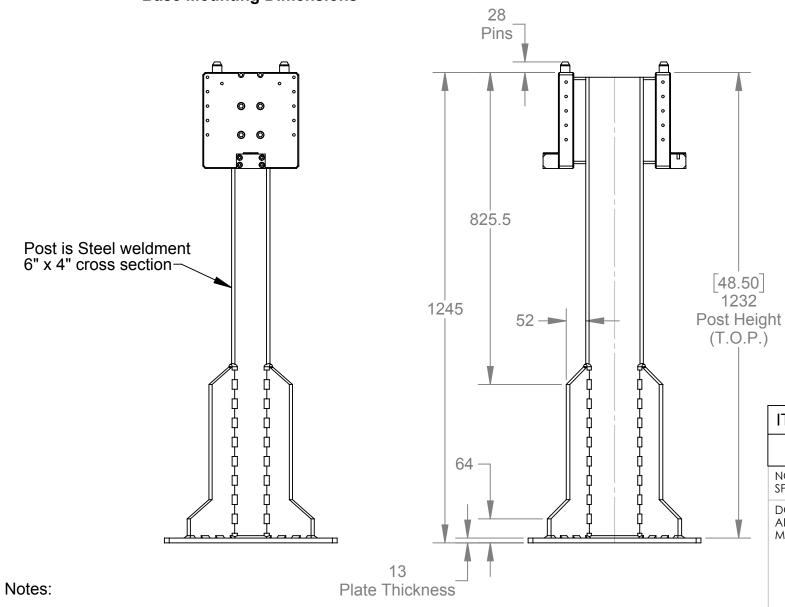
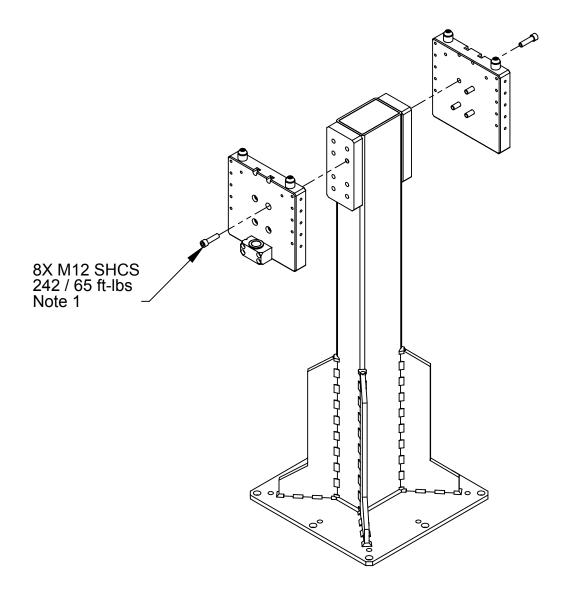


Base Mounting Dimensions



Rev. Description Date ECO 14108; Updated to show latest 9120-TSL-RMB-R000 (removed 3700-20-5537 bracket & fasteners) and to remove Note 2 (instructions for bracket & fasteners) 02 SZJ 3/16/2016



ITEM NO.	QTY.	PART NUMBER	DESCRIPTION
1	1	9120-TSL-PM-248B-R000	TSL Post Module, (2) Rigid Pin & Bushing Modules, 48" Tall

1:10

NOTES: UNLESS OTHERWISE SPECIFIED.

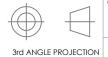
DO NOT SCALE DRAWING. ALL DIMENSIONS ARE IN MILLIMETERS.

1031 Goodworth Drive, Apex, NC 27539, USA Tel: +1.919.772.0115 Email: info@ati-ia.com Fax: +1.919.772.8259 www.ati-ia.com ISO 9001 Registered Company

PROPERTY OF ATI INDUSTRIAL AUTOMATION, INC. NOT TO BE REPRODUCED IN ANY MANNER EXCEPT ON ORDER OR WITH PRIOR WRITTEN AUTHORIZATION OF ATI.

DRAWN BY: E. Donkor 10/29/2013 CHECKED BY: J. Winterroth, 1/06/14

TSL Post Module, (2) Rigid Pin & Bushing Modules, 48" Tall



SHEET 1 OF 1 PROJECT # -

DRAWING NUMBER В

9630-20-TSL-PM-248B-R000

REVISION 02

1. Customer to use Loctite or similar thread locker and torque fasteners to listed torque value.